OBPAS (Online Building Plan Approval System)

Online Building Plan Approval System of Uttar Pradesh State Industrial Development Authority (UPSIDA) developed by Medhaj Techno Concept Private Limited on behalf of U.P. Electronics

Corporation Limited

User Manual

(For Allottee)

Version - 1.0

Designed and Drafted by -

Medhaj Techno Concept Pvt. Ltd.

Table of Content

- 1. Introduction to Online Building Plan Approval System (OBPAS)
- 2. Description
- 3. How to register
- 4. Dashboard and Tool Navigation

Introduction

OBPAS (Online Building Plan Approval System) is a new revolutionary tool developed by Medhaj Techno Concept Private Limited on behalf of U.P. Electronics Corporation Limited to speed up the process of building plan compliance check-in accordance with building by-laws of respective councils. Its high speed and accuracy are a boon to all stakeholders. It is capable of analyzing the building plans within minutes and generates a set of reports, which are comprehensive and easily understandable to all.

In the software, architect is considered to be a person who plans, designs and oversees the construction of the building. The professional requirement for Architect varies from place to place. In Indian ecosystem, only those architects, qualified with an appropriate license, certification or registration like Council of Architecture (COA) may legally practice architecture. The architect once hired by a client is responsible for creating a design concept that both meets the requirements of the client and provides the facility suitable as per the requirement. The architect must meet all the requirements of the planned project, ascertaining the viability of the same with the client (AUTHORITY)

Authority refers to "Development Authorities", meaning a person or body appointed as, contemplated by and in accordance with the municipal corporation for the development of the land in the city.

The development authority is responsible for infrastructure development, commercial projects, residential schemes and amenities, rehabilitation of slums, preparation and implementation of master plans, eco-friendly schemes and transportation systems.

Development, in terms of land, property or real estate process of coordinating various activities to transform ideas and plans into reality. As a business process, it involves the financing, construction, renovation, or refurbishment of buildings and land in order to make profit and continue the development of area under its jurisdiction. So, the major role in the development comes for the architects as stated above.

The development process for any building can be summarised in two phases, namely: Pre-Construction

(Sanction) and Post-Construction (Completion).

URL to access OBPAS platform

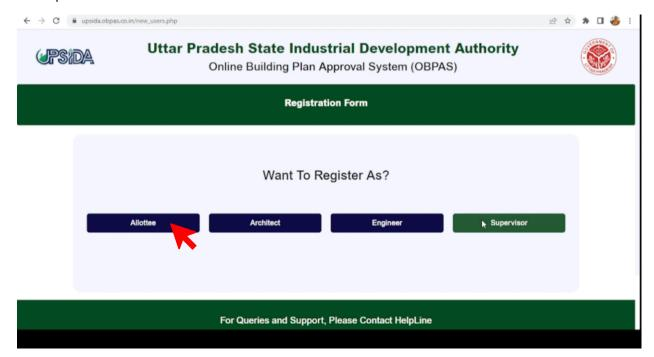
URL - https://upsida.obpas.co.in/index.php

How to Register



For New Users – New users will have to click on the "New Users" button to register themselves as one of the following :

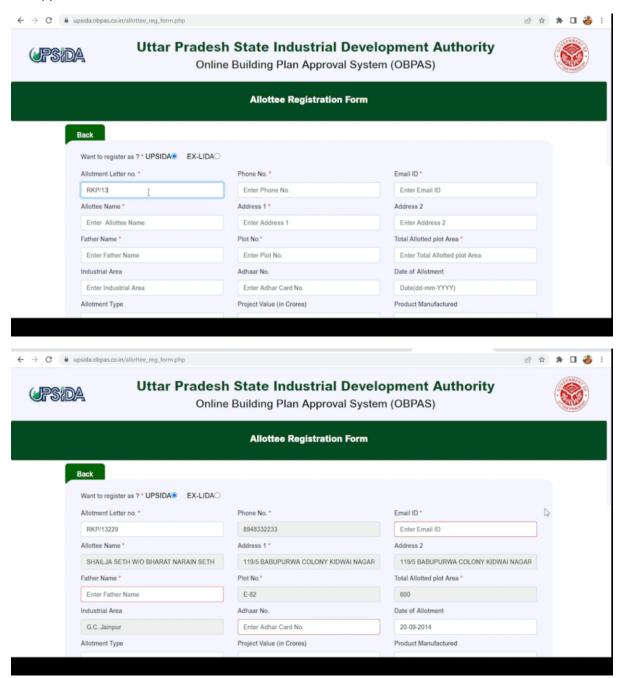
- Allottee
- Architect
- Engineer
- Supervisor



Allottee Registration:

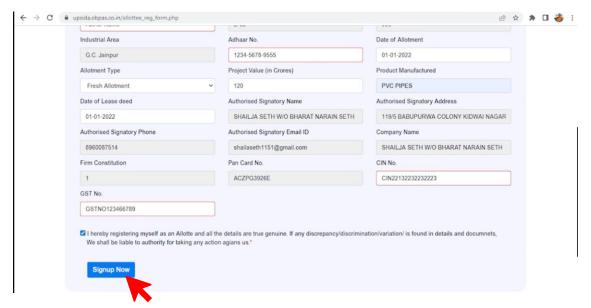
Once the allotee click on requisite icon, the registration form window shall open, wherein the allottee has to select the radio button for UPSIDA/LIDA, then has to enter the allotment letter no., which is a mandatory field.

Once the allotment letter no.is entered the basic details, if available in the database shall be auto-filled, the details not available in the databse shall be highlighted, so that the same can be entered by the applicant.

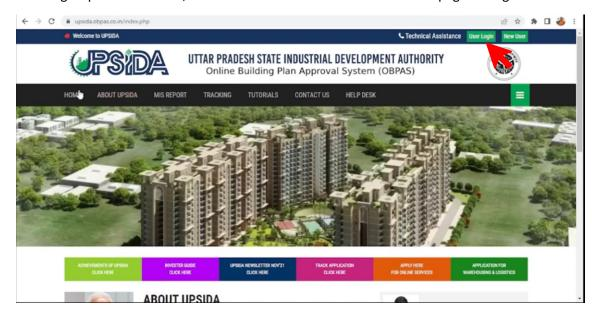


← → G 🖶 r	upsida.obpas.co.in/allottee_reg_form.php		ピ	立	*	🍅 :
	G.C. Jainpur	1234-5678-9555	01-01-2022			
	Allotment Type	Project Value (in Crores)	Product Manufactured			
	Fresh Allotment ~	120	PVC PIPES			
i	Date of Lease deed	Authorised Signatory Name	Authorised Signatory Address			
	01-01-2022	SHAILJA SETH W/O BHARAT NARAIN SETH	119/5 BABUPURWA COLONY KIDWAI NAGAR			
	Authorised Signatory Phone	Authorised Signatory Email ID	Company Name			
	8960087514	shailaseth1151@gmail.com	SHAILJA SETH W/O BHARAT NARAIN SETH			
	Firm Constitution	Pan Card No.	CIN No.			- 1
	1	ACZPG3926E	CIN2213223223223			
	GST No.					
	GSTNO123466789					
	☑ I hereby registering myself as an Allotte and all the We shall be liable to authority for taking any action	details are true genuine. If any discrepancy/discrimina agians us.*	ation/variation/ is found in details and documnets,			
	Signup Now					

Once, all mandatory fields are filled, click on Sign Up Now



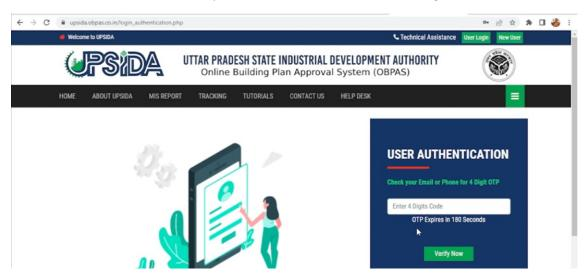
Once Sign Up Now is clicked, the user shall be re-directed to the home page for login



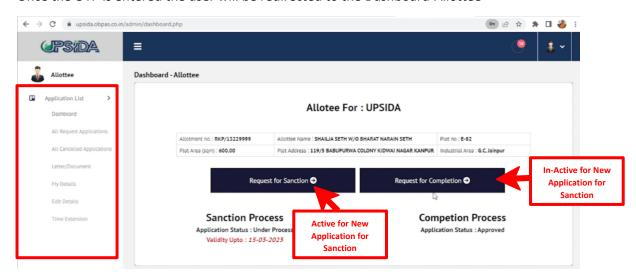
Enter the Username and Password:



Once User Credentials are entered and OTP will be received on the registered mobile number and email id, which shall be mandatory to be entered each time the user logs-in.

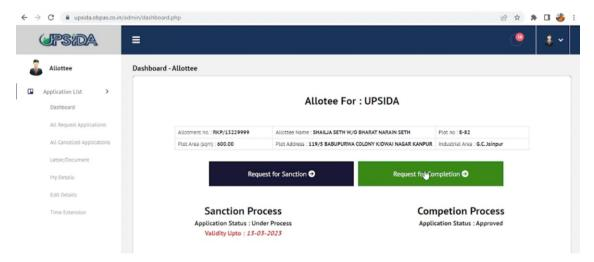


Once the OTP is entered the user will be redirected to the Dashboard-Allottee

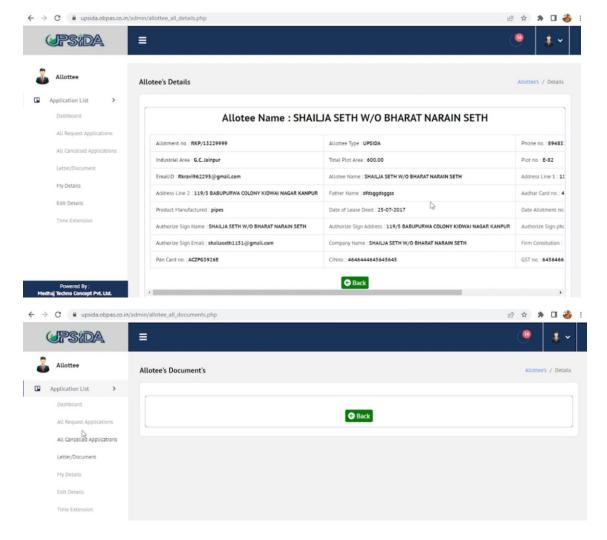


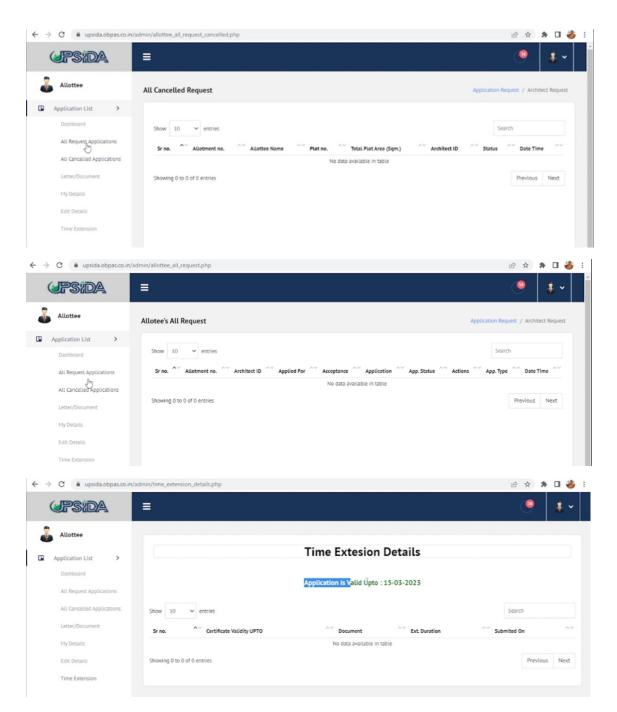
For allottee applying for Sanction Process, 'Request for Sanction' button will be active.

Kindly Note – The Allottee can select 'Request for Completion' only if Sanction is Approved from the concerned authority. The application status shall be displayed under sanction process.



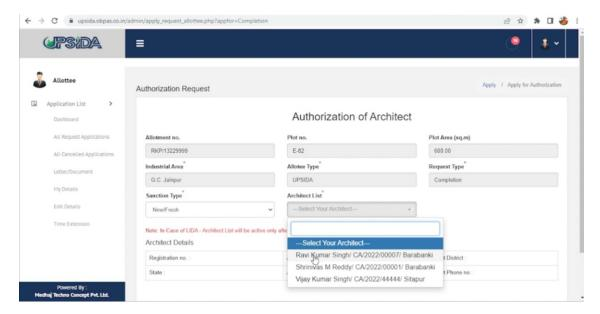
The panel on the left-hand side will help the allottee to navigate through the status of applications submitted, approved, rejected etc.



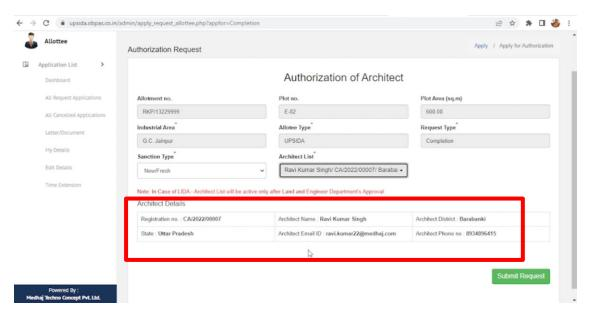


Authorization of Architect

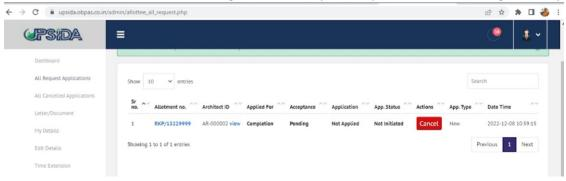
OBPAS Application, allows the allottee to select the Architect from the list of architects registered with COA. Once the architect is selected, the details of the same shall be reflected below the form, so that the user can cross-check before submitting the request.



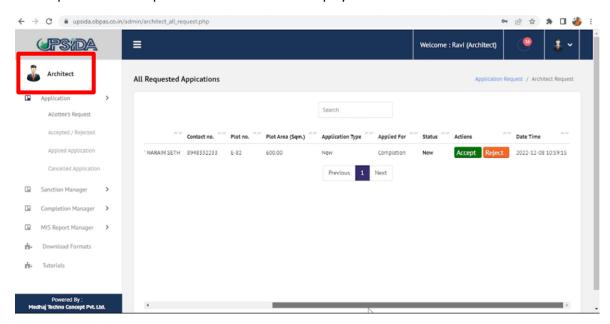
After the details are filled, the user can select on Submit Request. The notification of the same shall be sent to respective architect, who has the right to either accept of reject the request. The notification of all accept/reject shall be received by the allottee on the registered mobile number and email id.



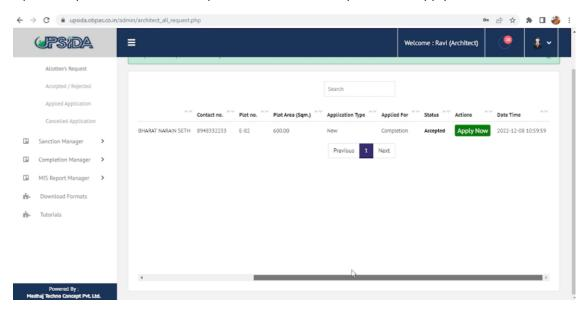
Even if the allottee has selected wrong Architect, they have a provision of cancelling their request



The request sent to respective Architect shall be displayed on Architect's Dashboard as follows:



Upon acceptance of allottees request, the architect can proceed to Apply for Sanction Process:

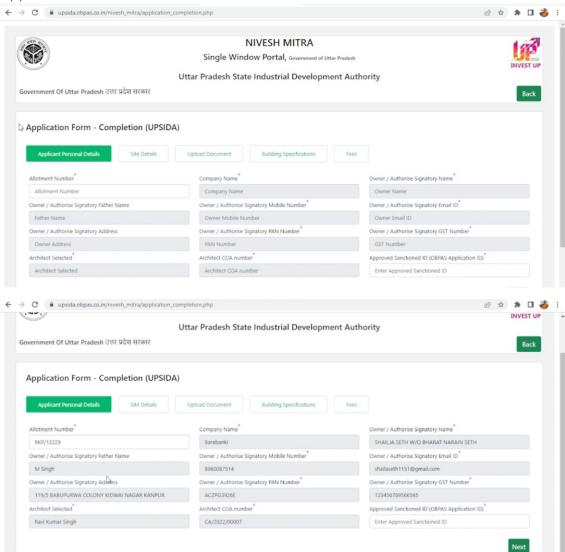


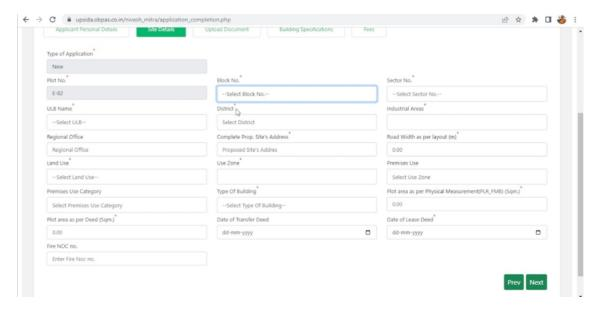
Sanction Process:

Once the Architect clicks on Apply Now, the application form shall open, details to be filled under following heads:

- Applicant Personal details
- Site Details
- Upload Documents
- Building Specification
- Fees

Applicant Personal details

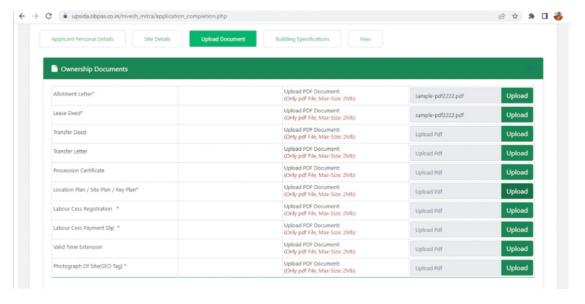


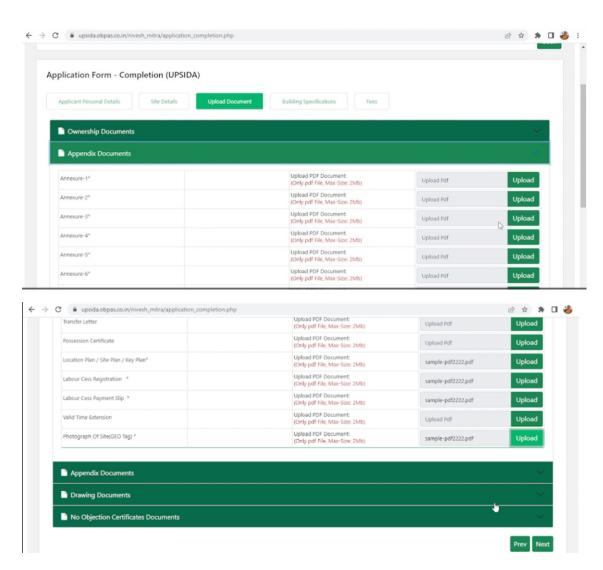


Upload Documents:

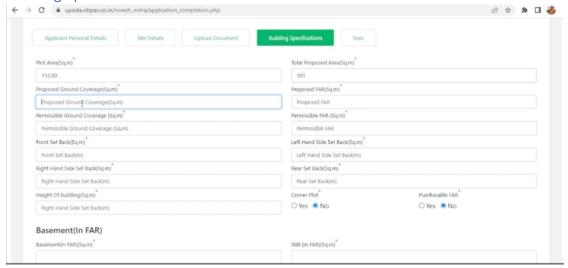
The main head of documents to be uploaded are as follows:

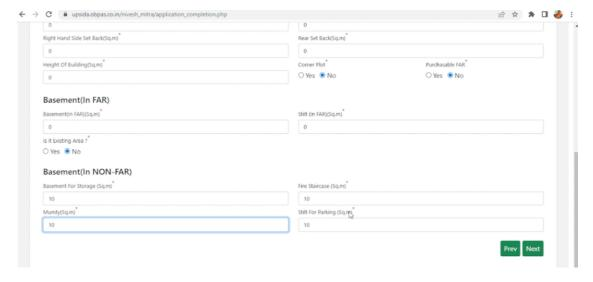
- Ownership Documents
- Appendix Document
- Drawing Document
- No Object Certificate Documents



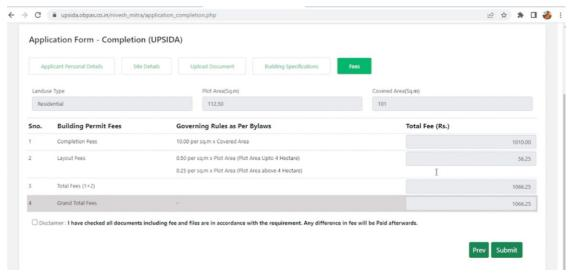


Building Specification:

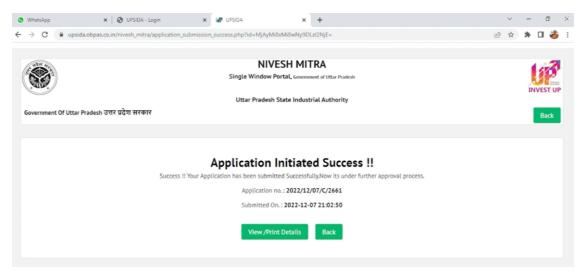




Fees:



Application Initiation successful:



The user can check the form submitted:

